

LM107/LM207/LM307 Operational Amplifiers

General Description

The LM107 series are complete, general purpose operational amplifiers, with the necessary frequency compensation built into the chip. Advanced processing techniques make the input currents a factor of ten lower than industry standards like the 709. Yet, they are a direct, plug-in replacement for the 709, LM101A and 741.

The LM107 series offers the features of the LM101A, which makes its application nearly foolproof. In addition, the device provides better accuracy and lower noise in high impedance circuitry. The low input currents also make it particularly well suited for long interval integrators or timers, sample and hold circuits and low frequency waveform genera-

tors. Further, replacing circuits where matched transistor pairs buffer the inputs of conventional IC op amps, it can give lower offset voltage and drift at a lower cost.

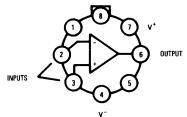
The LM107 is guaranteed over a -55° C to $+125^{\circ}$ C temperature range, the LM207 from -25° C to $+85^{\circ}$ C and the LM307 from 0°C to $+70^{\circ}$ C.

Features

- Offset voltage 3 mV maximum over temperature
- Input current 100 nA maximum over temperature
- Offset current 20 nA maximum over temperature
- Guaranteed drift characteristics

Connection Diagrams





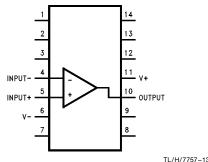
TI /H/7757-2

Note: Pin 4 connected to case.

Top View

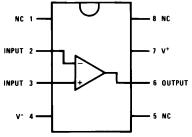
Order Number LM107H/883* See NS Package Number H08C

Dual-in-Line Package



Order Number LM107J-14/883* See NS Package Number J14A

Dual-in-Line Package



TL/H/7757-3 **Top View**

Order Number LM107J/883* or LM207J See NS Package Number J08A

> Order Number LM307N See NS Package Number N08A

^{*}Available per SMD# 5962-8958901.

Absolute Maximum Ratings

If Military/Aerospace specified devices are required, please contact the National Semiconductor Sales Office/Distributors for availability and specifications.

(Note 4)

	LM107/LM207	LM307				
Supply Voltage	$\pm22V$	$\pm18V$		т	т	
Power Dissipation (Note 1)	500 mW	500 mW		T _{MIN}	T_{MAX}	
Differential Input Voltage	$\pm30V$	$\pm 30 V$	LM107	−55°C	+ 125°C	
Input Voltage (Note 2)	$\pm15V$	$\pm15V$	LM207	−25°C	+85°C	
Output Short Circuit Duration	Continuous	Continuous	LM307	0°C	+70°C	
Operating Temperature Range (T _A)			ESD rating to be determined.			
(LM107)	-55° C to $+125^{\circ}$ C	0°C to +70°C				
(1.14007)	0500 +- 1 0500					

(LM207) $-25^{\circ}\text{C to } + 85^{\circ}\text{C}$ Storage Temperature Range $-65^{\circ}\text{C to } + 150^{\circ}\text{C}$ $-65^{\circ}\text{C to } + 150^{\circ}\text{C}$

Lead Temperature (Soldering, 10 sec) 260°C 260°C

Electrical Characteristics (Note 3)

Parameter	Conditions	LM107/LM207			LM307			Units
		Min	Тур	Max	Min	Тур	Max	Onits
Input Offset Voltage	$T_A = 25^{\circ}C, R_S \le 50 \text{ k}\Omega$		0.7	2.0		2.0	7.5	mV
Input Offset Current	$T_A = 25^{\circ}C$		1.5	10		3.0	50	nA
Input Bias Current	$T_A = 25^{\circ}C$		30	75		70	250	nA
Input Resistance	$T_A = 25^{\circ}C$	1.5	4.0		0.5	2.0		МΩ
Supply Current	$T_A = 25^{\circ}C$ $V_S = \pm 20V$ $V_S = \pm 15V$		1.8	3.0		1.8	3.0	mA mA
Large Signal Voltage Gain	$T_A = 25^{\circ}C$, $V_S = \pm 15V$ $V_{OUT} = \pm 10V$, $R_L \ge 2 \text{ k}\Omega$	50	160		25	160		V/mV
Input Offset Voltage	$R_S \le 50 \text{ k}\Omega$			3.0			10	mV
Average Temperature Coefficient of Input Offset Voltage			3.0	15		6.0	30	μV/°C
Input Offset Current				20			70	nA
Average Temperature Coefficient of Input Offset Current	$25^{\circ}C \leq T_{A} \leq T_{MAX}$ $T_{MIN} \leq T_{A} \leq 25^{\circ}C$		0.01 0.02	0.1 0.2		0.01 0.02	0.3 0.6	nA/°C nA/°C
Input Bias Current				100			300	nA
Supply Current	$T_A = +125^{\circ}C, V_S = \pm 20V$		1.2	2.5				mA

Electrical Characteristics (Note 3) (Continued)

Parameter	Conditions	LM107/LM207			LM307			Units
		Min	Тур	Max	Min	Тур	Max	Onits
Large Signal Voltage Gain	$V_S = \pm 15V, V_{OUT} = \pm 10V$ $R_L \ge 2 k\Omega$	25			15			V/mV
Output Voltage Swing	$V_S = \pm 15V$ $R_L = 10 \text{ k}\Omega$ $R_L = 2 \text{ k}\Omega$	± 12 ± 10	±14 ±13		± 12 ± 10	±14 ±13		V V
Input Voltage Range	$V_S = \pm 20V$ $V_S = \pm 15V$	± 15	+ 15 - 13		±12	+ 15 - 13		V V
Common Mode Rejection Ratio	$R_S \le 50 \text{ k}\Omega$	80	96		70	90		dB
Supply Voltage Rejection Ratio	$R_S \leq 50 \text{ k}\Omega$	80	96		70	96		dB

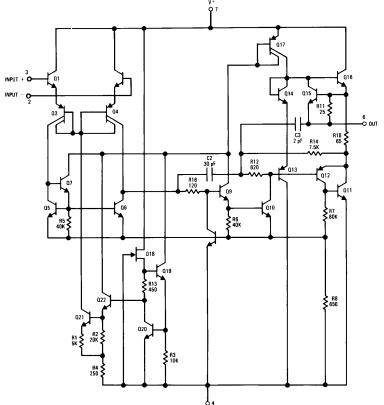
Note 1: The maximum junction temperature of the LM107 is 150°C, and the LM207/LM307 is 100°C. For operating at elevated temperatures, devices in the H08 package must be derated based on a thermal resistance of 165°C/W, junction to ambient, or 30°C/W, junction to case. The thermal resistance of the dual-in-line package is 100°C/W, junction to ambient.

Note 2: For supply voltages less than ± 15 V, the absolute maximum input voltage is equal to the supply voltage.

Note 3: These specifications apply for $\pm 5\text{V} \le \text{V}_S \le +20\text{V}$ and $-55^{\circ}\text{C} \le \text{T}_A \le +125^{\circ}\text{C}$ for the LM107 or $-25^{\circ}\text{C} \le \text{T}_A +85^{\circ}\text{C}$ for the LM207, and $0^{\circ}\text{C} \le \text{T}_A \le +70^{\circ}\text{C}$ and $\pm 5\text{V} \le \text{V}_S \le \pm 15\text{V}$ for the LM307 unless otherwise specified.

Note 4: Refer to RETS107X for LM107H and LM107J military specifications.

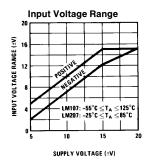
Schematic Diagram*

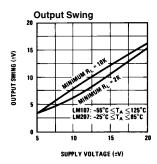


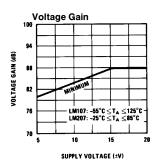
*Pin connections shown are for metal can.

TL/H/7757-1

Guaranteed Performance Characteristics LM107/LM207

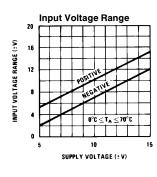


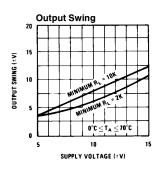


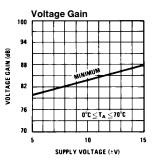


TL/H/7757-4

Guaranteed Performance Characteristics LM307

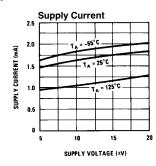


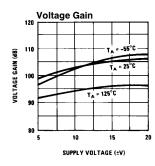


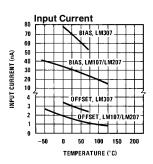


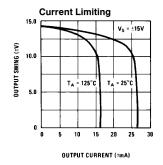
TL/H/7757-5

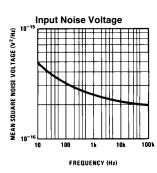
Typical Performance Characteristics

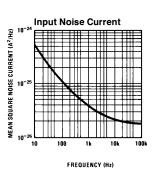






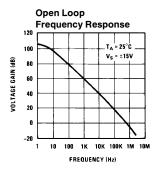


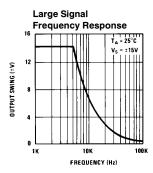


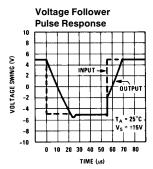


TL/H/7757-6

Typical Performance Characteristics (Continued)

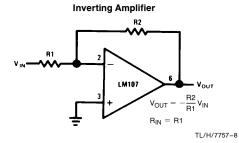


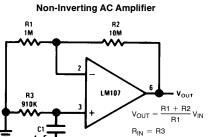




TL/H/7757-7

Typical Applications**

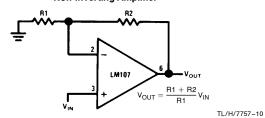




Non-Inverting Amplifier

TL/H/7757-9

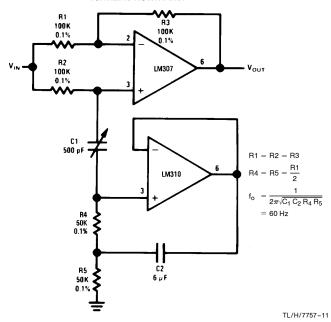
R3 = R1//R2



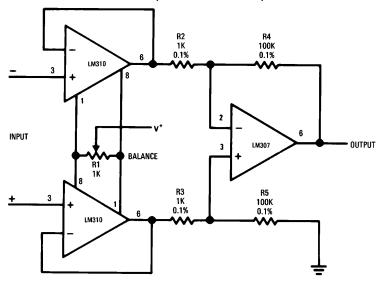
**Pin connections shown are for metal can.

Typical Applications** (Continued)

Turntable Notch Filter




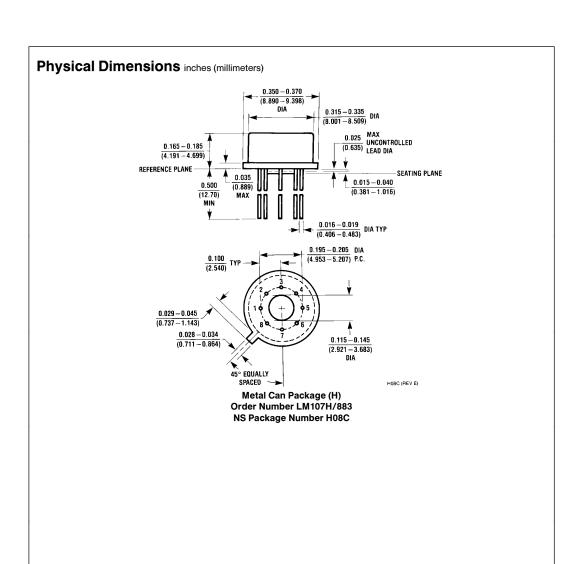
Differential Input Instrumentation Amplifier

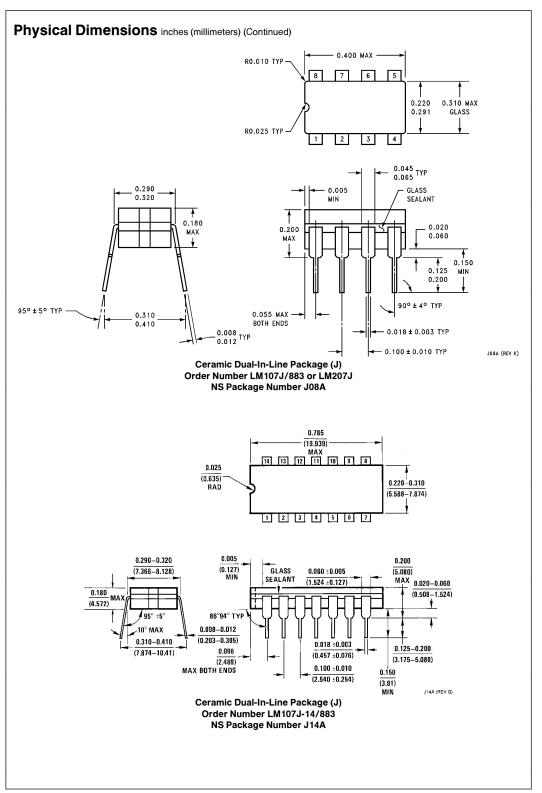


 $\ensuremath{^{**}\text{Pin}}$ connections shown are for metal can.

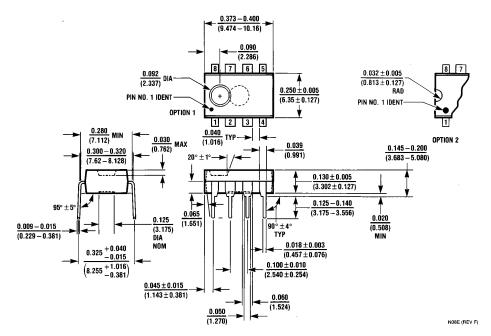
TL/H/7757-12







Physical Dimensions inches (millimeters) (Continued)



Molded Dual-In-Line Package (N) Order Number LM307N **NS Package Number N08E**

LIFE SUPPORT POLICY

NATIONAL'S PRODUCTS ARE NOT AUTHORIZED FOR USE AS CRITICAL COMPONENTS IN LIFE SUPPORT DEVICES OR SYSTEMS WITHOUT THE EXPRESS WRITTEN APPROVAL OF THE PRESIDENT OF NATIONAL SEMICONDUCTOR CORPORATION. As used herein:

- 1. Life support devices or systems are devices or systems which, (a) are intended for surgical implant into the body, or (b) support or sustain life, and whose failure to perform, when properly used in accordance with instructions for use provided in the labeling, can be reasonably expected to result in a significant injury to the user.
- 2. A critical component is any component of a life support device or system whose failure to perform can be reasonably expected to cause the failure of the life support device or system, or to affect its safety or effectiveness.



National Semiconductor National Semiconducto Corporation 1111 West Bardin Road Arlington, TX 76017 Tel: 1(800) 272-9959 Fax: 1(800) 737-7018

National Semiconductor Europe

Fax: (+49) 0-180-530 85 86 Fax: (+49) 0-180-530 85 86 Email: cnjwge@tevm2.nsc.com Deutsch Tel: (+49) 0-180-530 85 85 English Tel: (+49) 0-180-532 78 32 Français Tel: (+49) 0-180-532 35 Italiano Tel: (+49) 0-180-534 16 80 **National Semiconductor** Hong Kong Ltd.
13th Floor, Straight Block,
Ocean Centre, 5 Canton Rd.

Tsimshatsui, Kowloon Hong Kong Tel: (852) 2737-1600 Fax: (852) 2736-9960

National Semiconductor Japan Ltd.
Tel: 81-043-299-2309
Fax: 81-043-299-2408

This datasheet has been download from:

www.datasheetcatalog.com

Datasheets for electronics components.

National Semiconductor was acquired by Texas Instruments.

http://www.ti.com/corp/docs/investor_relations/pr_09_23_2011_national_semiconductor.html

This file is the datasheet for the following electronic components:

LM207 - http://www.ti.com/product/lm207?HQS=TI-null-null-dscatalog-df-pf-null-wwe

LM107 - http://www.ti.com/product/lm107?HQS=TI-null-null-dscatalog-df-pf-null-wwe

LM307 - http://www.ti.com/product/lm307?HQS=TI-null-null-dscatalog-df-pf-null-wwe